



INFO & PROCESSING INSTRUCTIONS



STONESLIKESTONES® create your wall

INFO & PROCESSING INSTRUCTIONS



HR-01 Narrow Plank, 10 cm, grey



Material description

The rolls have an average weight of 6–8 kg and are made of stone powder and mineral mass on a cement basis, with further minerals and pigments. The carrier is a fiberglass mat.



- The material is waterproof VV resistant
- Fireproof class A2



Decors



- HeavyRoll HR-01 Narrow Plank in 10 cm, grey
- **NEW YORK** HR-01A Narrow Plank in 10 cm, anthracite
 - HR-02 Narrow Plank in 10 cm, grey, mixed lenghts
 - HR-03 Wide Plank in 20 cm, grey
 - HR-04 Plank mix 10 & 20 cm, grey
- HR-15 HeavyRoll WABE, grey
- HR-16 HeavyRoll VINTAGE CONCRETE, grey
- HR-05 HeavyRoll **PALM TREE**, rust HR-11 HeavyRoll **RIBBON**, rust
- HR-06 HeavyRoll MIKADO, rust
- HR-07 HeavyRoll TITANIC, rust
- HR-09 HeavyRoll **MATRIX**, rust
- HR-09 HeavyRoll MATRIX, copper
- HR-12 HeavyRoll **ROKOKO**, rust
- HR-13 HeavyRoll **SQUARE**, rust
- HR-14 HeavyRoll RUSTIC IRON, rust
- HR-08 HeavyRoll **POMPEII**, burned

Dimensions

One sheet of HeavyRoll NEW YORK measures approx. 300 x 98–102 cm, with a material thickness of approx. 2-4 mm.

The dimensions depend on the design of the ornamental motifs, please call for details. You can see all samples on the Internet.

Transport

The sheets can be rolled and are temperature-independent.



INFO & PROCESSING INSTRUCTIONS

Cleaning

The surface can be cleaned with soap and water.

Tools



- a sharp cutter knife
- Folding rule a pencil
- a rail as long as possible for possible cutting to size
- a wide brush for brushing the bonded surface of the RollBeton
- a foam rubber roller for rolling the track onto the wall surface
- tape to cover the joints
- tape to cover the joints



Personal protective equipment

We recommend wearing gloves and a coarse dust mask during application.

Cutting



The rolls are usually left a little longer and must be cut precisely before installation. Cutting is done with a cutter knife.



Bonding

For sheetrock walls and masonry, the surface is pretreated with depth primer then you can work with tile adhesive, for example with with SOPRO Classic plus - SC 808 or Kerakoll H40® No Limits®.

In the case of absorbent ground, the surface is pre-treated with deep primer.

The tile adhesive is applied with a 5 or 8 tooth trowel.



The colour of the tile adhesive should be adjusted to the colour of HeavyRoll with **MIXOL black** so that the adhesive does not stand out.

Important notice

- All HeavyRoll concrete and rust decors can vary in color shade due to the manual production process. In this case, the surfaces of the webs appear differently modulated lighter or darker. The effect cannot be controlled, therefore orders are supplied from one batch if possible.
- Especially the rust surfaces should be sealed after installation in any case, whereby the color tone can become more intense or darker.



APPLICATION EXAMPLES



STONESLIKESTONES® create your wall

www.stoneslikestones.eu


© 2022 Stones like Stones GmbH[®] · Ruhrau 41 · 45279 Essen Reproduction in any form only with written permission. **Version 092622**

APPLICATION EXAMPLES










STONESLIKESTONES® create your wall

APPLICATION EXAMPLES







STONESLIKESTONES® create your wall


APPLICATION EXAMPLES





APPLICATION EXAMPLES





heavyroll.de

STONESLIKESTONES® create your wall

www.stoneslikestones.eu

